

Aston Berkeley Systems are pleased to announce Location Recorder for Sage 50, this software provides additional functionality to Sage 50 which enables the user to multiple against stock transactions and Sales Invoices.

LocationRecorder provides a simple and efficient way to add full stock location functionality.

Location details are recorded on Sage's stock transaction history and are available on standard Sage reports. Location details are recorded on booking stock in and out and allocating against Sage invoices. An automatic archive provides a full history of information including location details.

The key to the systems success is simplicity; it can be easily added to existing Sage 50 systems or installed as new. Existing sage users require no additional training.

Sage 50 has an excellent reputation and is used by thousands of businesses. The system has a fully integrated comprehensive purchase and sales order system and is used by both small and large companies.

We are aware there are several companies who run either manual or separate systems to provide additional information which Sage cannot provide. One example of this is location recording. LocationRecorder bridges this gap. It allows companies to continue using Sage 50 rather than migrating to a much more expensive solution.

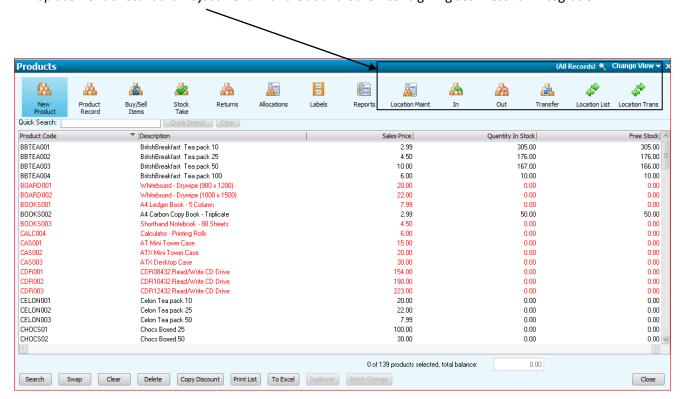
The subsequent pages of this document will explain how Location Recorder works and enable you to see the advantages of implementation.



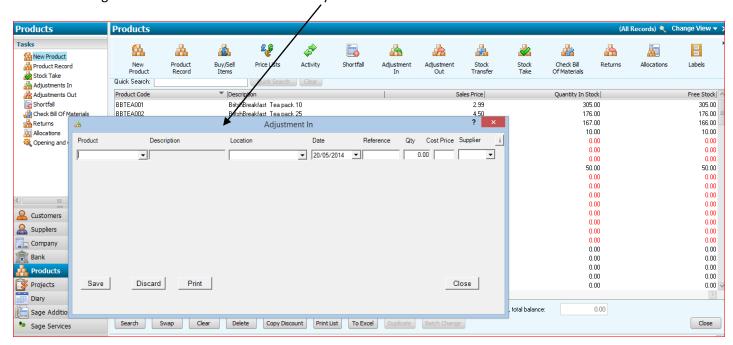


Products - Goods In and Out

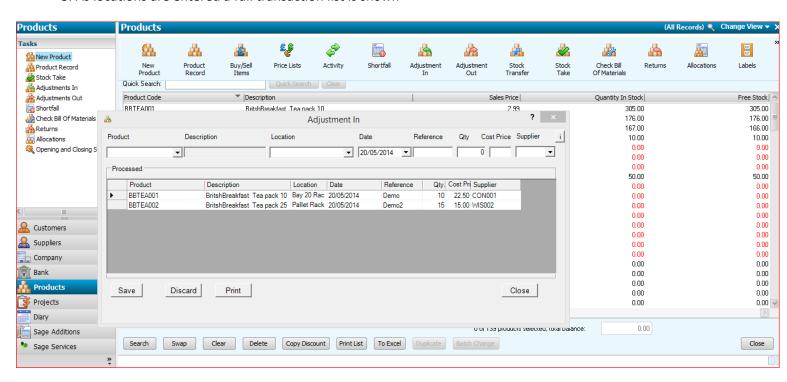
1. Replacement of standard Adjustment In and Out and other icons giving seamless full integration



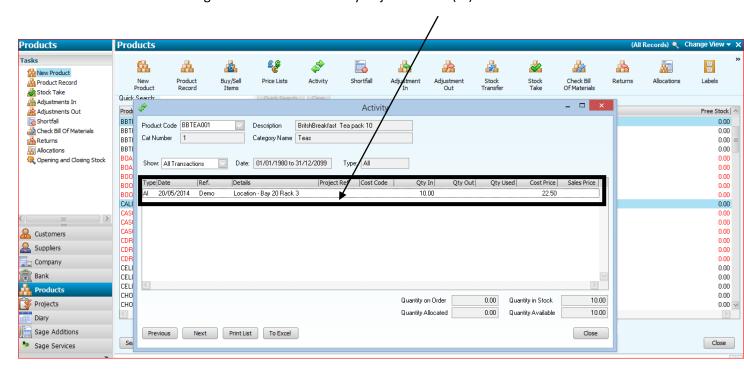
2. Similar to Sage screens with the extra functionality.



3. As locations are entered a full transaction list is shown



4. Location and Ref. recorded against the Product Activity Adjustment In (AI) transaction.



5. On selection of product, available locations are presented. Ele Edit View Modules Settings Tools Favourites WebLinks Help

Products

Products (4) Messages £S 4 Á 52 52 New Product
Product Record
Stock Take
Adjustments
Adjustments
Shortfall
Check Bill Of
Returns
Allocations
Opening and 4 £ Buy/Sell Price Lists Shortfall Check Bill Returns Adjustment Description Total Stock Location Despatch Received Reference Free Stock Supplier i Free Stock 0.00 0.00 0.00 0.00 BBTEA001 ▼ BritshBreakfast Tea pack 10 20.00 Bay 20 Rack 3 20/05/2014 Demo 10.00 CON001 ▼ A Customers Suppliers ____ Company Save Discard Close Bank
Products Projects
Diary CHOCS02 Chocs Boxed 50 30.00 0.00 0.00

Search Swap Clear Delete Copy Discount Print List To Excel Duplicate Batch Change

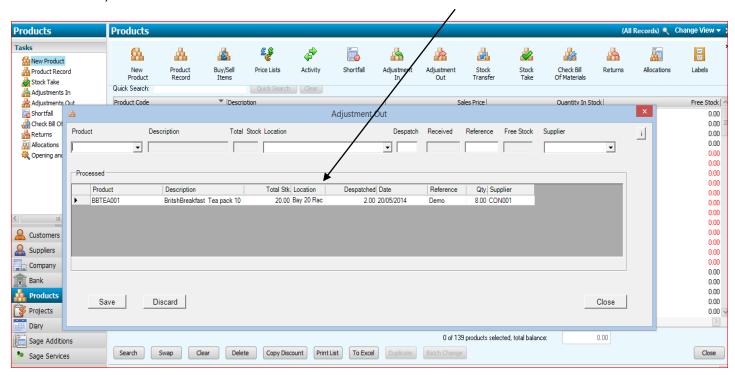
Sage Additions

Sage Services

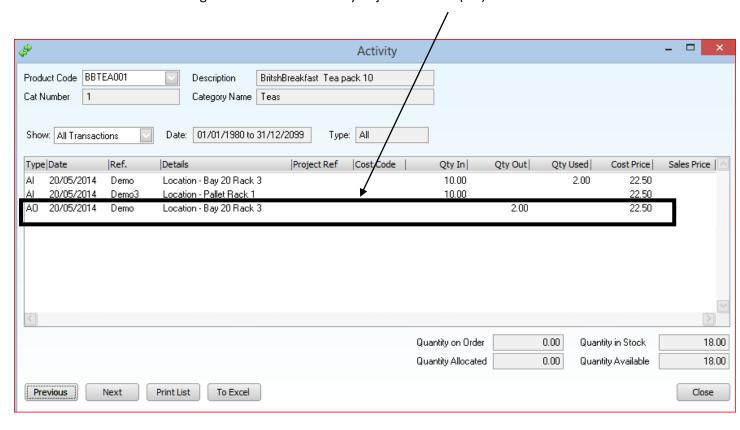
0 of 139 products selected, total balance:

Close

6. Like Goods In, as locations are entered a full transaction list is shown.

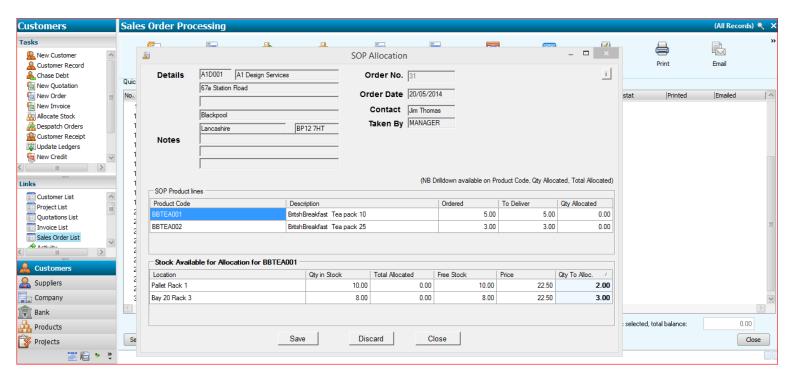


7. Location and Ref. recorded against the Product Activity Adjustment Out (AO) transaction.

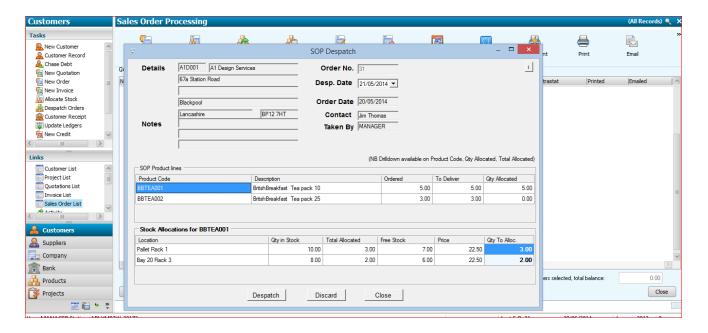


SOP

8. Allocating products to a Sales Order allows selection of stock from available locations. Multiple locations can be selected for each product.

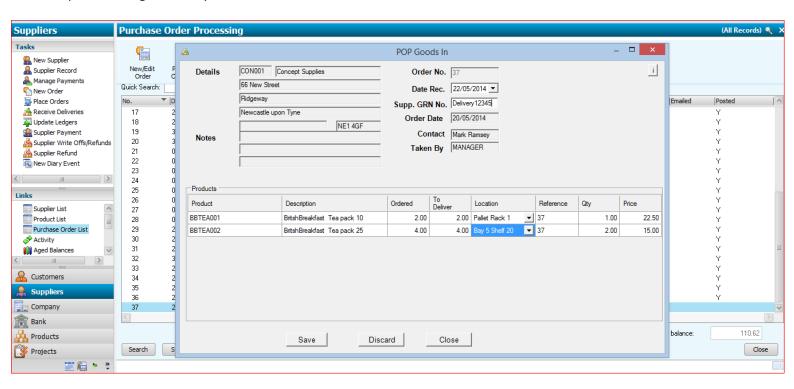


9. Despatch - This is a similar screen to allocating, it acts as confirmation whats been allocating before confirming the Despatch with drill downs available on various fields including ability to see all allocations for a specific location



POP - Goods In

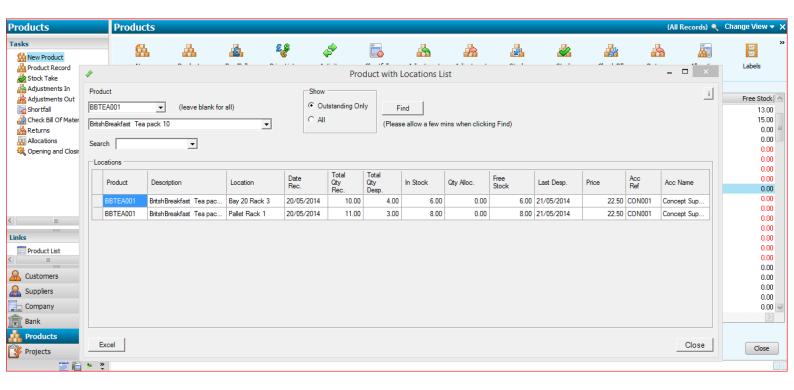
10. Sage GRN (Receive deliveries) option is replaced with a new GRN routine. Against each product, Location can be selected from the list of available locations. On Save, To Deliver is updated and the purchase order is presented again for anymore deliveries are to be entered.



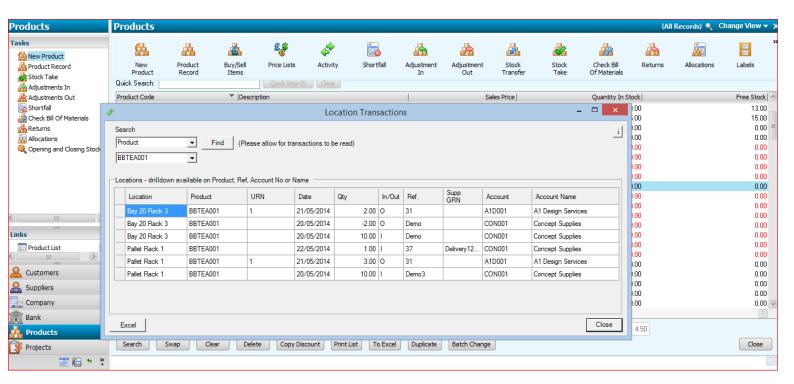
Product Enquiries

11. Product Locations List – On selection of the product, all the locations are shown. This shows location, date received quantity received, despatched, allocated and free. Last date of despatch, price and supplier details are also shown. There is an excel button which sends all this data into a new excel sheet with auto filters already applied.

(Searches can be done by Product, Description, Location or date received)

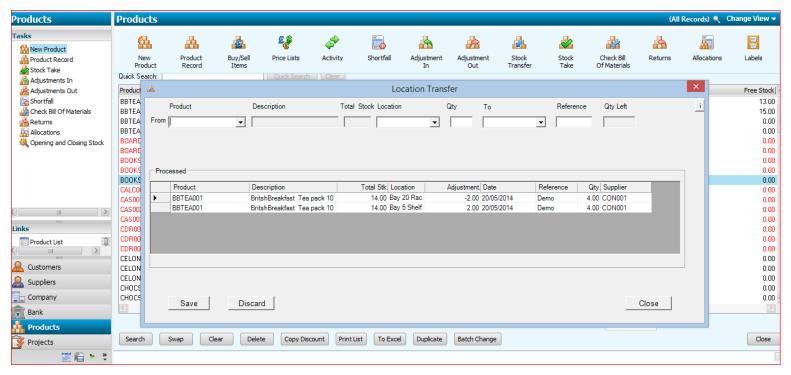


12. Location Trans – 6 way enquiry. This is a full audit trail of all product by location activity and can be searched by product code, location, supplier GRN, Reference, account or URN which is a unique reference assigned when despatching invoices. Select search type and criteria and click Find. Again the excel button at the bottom sends the data to a new excel sheet with auto filters applied



Product - Transfer

This routine allows stock to be transferred from one location to another location. Product is selected, select source location then destination location confirm qty and reference. On Save, transactions carried out are displayed which can also be seen in product activity.



For more information or to discuss how Location Recorder can work for you please call Andrew Morley on 01925 751100 or AndrewMorley@astonberkeley.com

Aston Berkeley Systems Ltd Berkeley House Whitbarrow Rd Lymm Warrington Cheshire WA13 9AR

Telephone:

Main Switchboard: 01925 751100

Fax: 01925 751119

Technical Support: 01925 751111